

Extension Agricultural Weather Report

July 04, 2022 - July 11, 2022.

STATEWIDE CROP SUMMARY

(Data provided by the National Agricultural Statistics Service Crop Progress and Condition Report)

General

There were 6.6 days suitable for field work.

Precipitation estimates ranged from little rain in some locations to 4.5 inches in Tampa (Hillsborough County).

The average temperature ranged from 79.4°F in Tarpon Springs (Pinellas County) to 90.5°F in Key West (Monroe County).

Livestock and Pastures

Cattle, pasture, and range condition remained mostly fair and good.

Producers harvested hay and silage.

Crops

A variety of fruits and vegetables were harvested last week, including okra, mangos, and avocados.

Dry conditions and high heat indices continued to affect crops negatively in the northern part of the state.

The southern part of the state received some beneficial rainfall, but temperatures remained high.

Rice harvest was delayed due to rainfall.

Citrus

Maximum temperatures across the citrus growing region were in the upper 90s, with Clermont (Lake County) reaching 97°F, and Winter Haven (Polk County), 95°F.

Moderate rainfall once again fell across the region, with Kenansville (Osceola County) receiving the most at 1.7 inches, followed by Clermont (Lake County) at 0.65

inches.

According to the July 7, 2022 U.S. Drought Monitor, except for a few small areas in the northeastern part of the region that were abnormally dry, the entire citrus growing region was drought free.

Next season's crop was progressing well, with oranges about golf ball sized, and grapefruit approximately baseball sized.

Grove activities included fertilizing; herbicide, pesticide, and nutritional application; mowing; removal of dead trees; new tree replanting; and general grove maintenance.

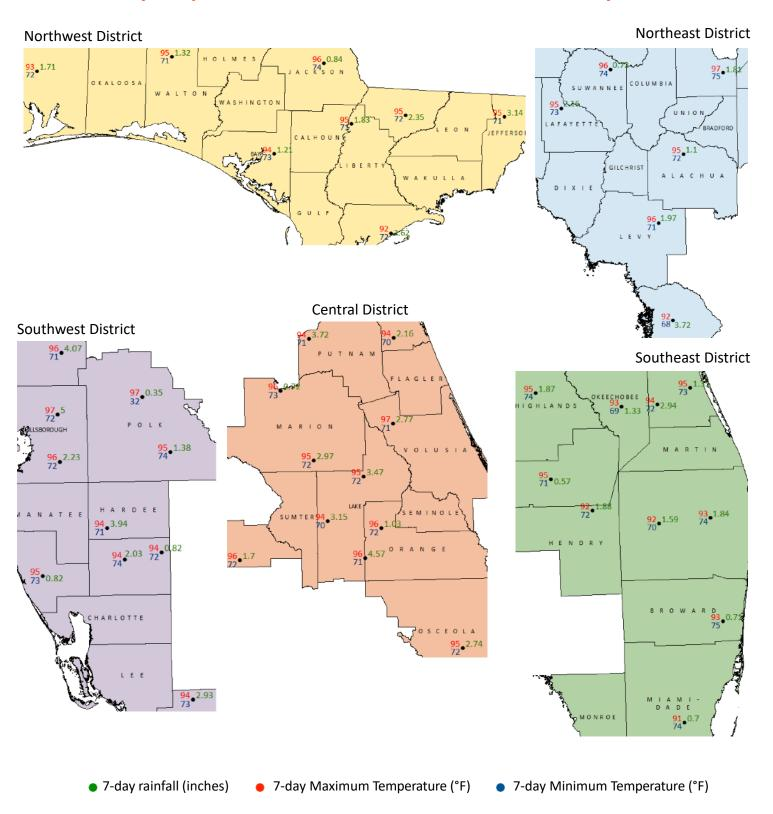
Soil Moisture Summary

(Data provided by the National Agricultural Statistics Service Crop Progress and Condition Report)

TOPSOIL	THIS WEEK (%)	PREVIOUS WEEK (%)
Very Short	0	6
Short	10	12
Adequate	82	74
Surplus	8	8

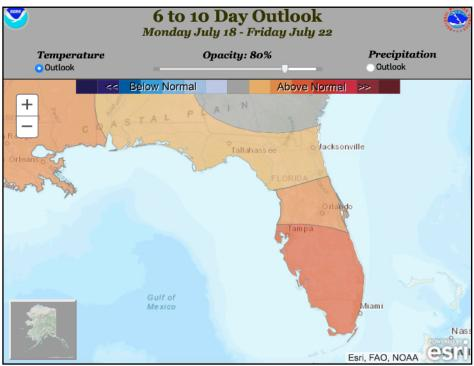


Weekly Temperature & Rainfall Data from FAWN Stations by District

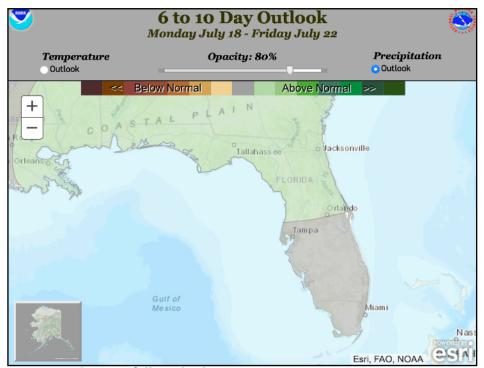




NWS 6-10 DAY OUTLOOKS



NWS 6-10 day Temperature Outlook



NWS 6-10 day Rainfall Outlook