

Extension Agricultural Weather Report

September 13, 2021 - September 20, 2021.

STATEWIDE CROP SUMMARY

(Data provided by the National Agricultural Statistics Service Crop Progress and Condition Report)

General

There were 5.9 days suitable for field work.

Precipitation estimates ranged little rain in some locations to 10.67 inches in Pensacola (Escambia County).

The average temperature ranged from 76.7°F at Whiting Field (Santa Rosa County) to 84.2°F in Cape (Miami-Dade County).

Livestock and Pastures

Pasture condition remained mostly good to excellent throughout the state, and cattle condition remained mostly good.

Crops

A variety of fruits and vegetables were planted and marketed.

Wet conditions continued to limit field work and some disease was reported.

Cotton was still in good condition, but development remained slow to due heavy rains.

Peanut digging and harvesting continued slowly and were slightly behind historic levels.

Leaf Spot was reported on some peanut crops.

Citrus

Maximum temperatures were in the high 80s to low 90s across the citrus growing region, with Vero Beach (Indian River County) and Sebring (Highlands County) both reaching 90°F.

Most stations received one to two inches of rainfall. Clermont (Lake County) received the most at 4.53 inches, and Muse (Glades County) and Vero Beach (Indian River County) received 1.95 and 1.73 inches,

respectively.

According to the September 16, 2021 U.S. Drought Monitor, the entire citrus growing region was drought free

Next season's crop was progressing well, with oranges tennis ball to baseball ball in size, and grapefruit softball and larger in size.

Grove activities included herbicide, pesticide, and fungicide application; removal of dead trees; and general grove maintenance.

Irrigation was run in areas of lower rainfall occurrence.

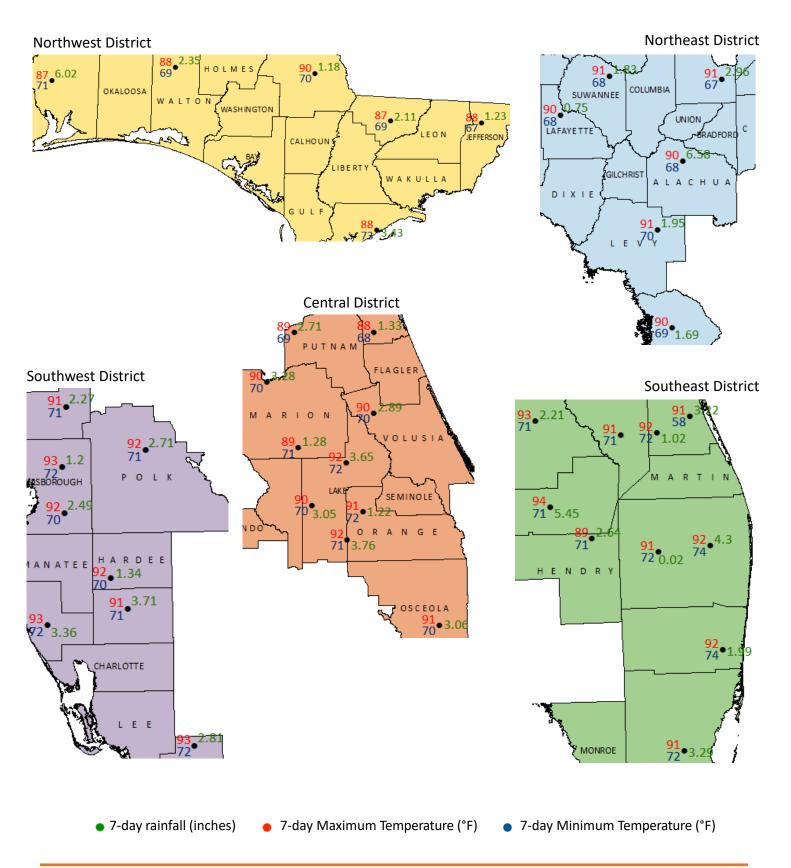
Soil Moisture Summary

(Data provided by the National Agricultural Statistics Service Crop Progress and Condition Report)

TOPSOIL	THIS WEEK (%)	PREVIOUS WEEK (%)
Very Short	0	0
Short	4	2
Adequate	70	64
Surplus	26	34

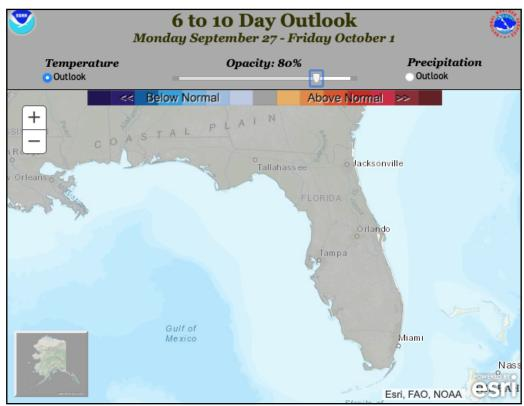


Weekly Temperature & Rainfall Data from FAWN Stations by District

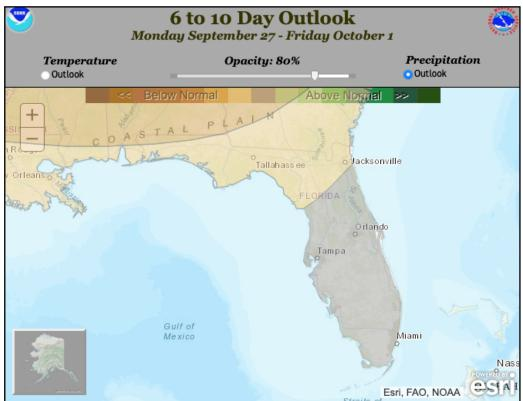




NWS 6-10 DAY OUTLOOKS



NWS 6-10 day Temperature Outlook



NWS 6-10 day Rainfall Outlook